#### **Communication Networks 2**

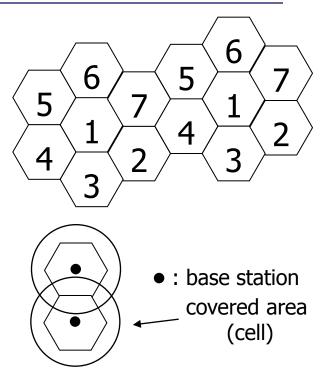
Mobile networks

*Gusztáv Adamis BME TMIT 2016* 



# Earth surface mobile networks

- Cellular concept:
  - frequency range is divided into several (e.g. 7) parts
  - cellular coverage (see picture)
  - same frequency: distance of 2 cells no interference
  - this is only theoretical in practice more complicated situations (base station in the "corner" of the cell, cell divided into several sectors, etc.)
- Size of a cell?
- Advantages of small cells:
  - small transmitter power enough
    - minimisation of physiological risk
    - smaller power consumption
  - higher traffic density
- Disadvantages of small cells :
  - lot of base stations needed
    - more expensive
    - nasty



# 1G systems

- IG: first generation mobile telecommunication systems
  - end of 1970s / beginning of 1980s
  - Analogue systems
  - Lot of not compatible systems
  - E.g.: NMT (Nordic Mobile Telephone System)
    - Scandinavia since 1981
    - In Hungary 1990-2003. (30th June) (Westel 0660)
    - Typically around 450 MHz frequency
    - Relatively large cells, with 30-50 km of diameter
    - Poor voice transmission quality, few services
  - More examples for 1G systems:
    - USA: Advanced Mobile Phone Service (AMPS),
    - GB: Total Access Communication System (TACS)
    - Germany: B-Network (C450)





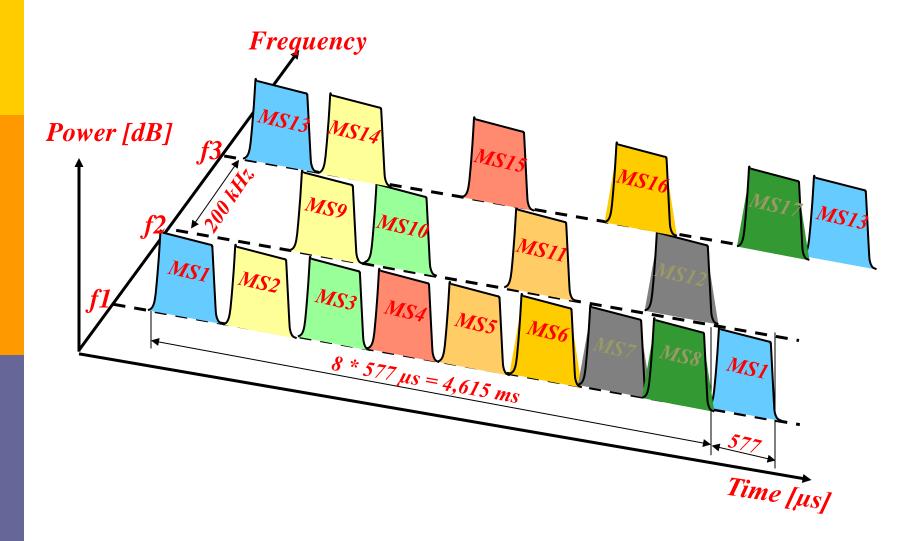
- World-wide spread, because:
  - research-development in proper time, quickly (4 years)
  - open, improvable standard (ETSI)
    - in Europe uniform from the beginning (not in USA  $\otimes$ )
  - global system (roaming)
  - concept of SIM card is attractive (data of subscribers equipmentindependent)
  - only the caller pays (in USA both parties)
  - pre-paid (later from phase 2)
  - 900 MHz: countrywide coverage possible
- Incremental development:
  - phase 1 (1991)
    - voice transmission, SIM concept, SMS, roaming, encryption of voice, 9.6 kbps data transmission
  - phase 2 (1995)
    - backward compatibility, calling number presentation, call hold, call waiting, conference call, half rate (speed) codec, etc.
  - phase 2+ (1998)
    - mainly improvement in data transmission (HSCSD, EDGE, GPRS), pushto-talk, virtual private networks, improvement of SIM, enhanced codecs, etc.

Digital transmission:

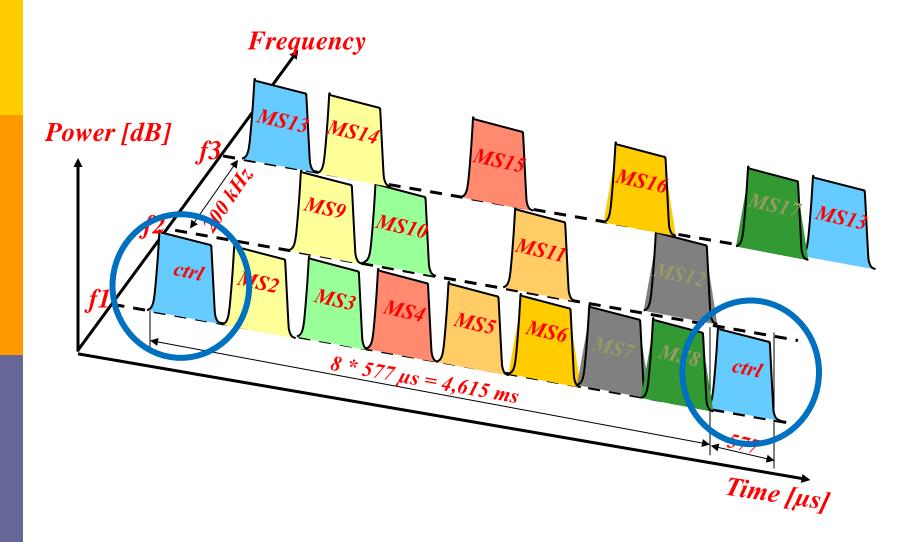
- voice codec in terminal
- integrated services network: voice + data transmission
- Radiation output: max. 2W, adaptive: the terminal transmits with the minimally necessary power
  - save the battery
  - minimisation of physiological risk
  - not to disturb other cells
- Diameter of cells: 0,5 35 km
  - depends on frequency, traffic, propagation
  - design decision

- Radio access: FDMA+TDMA (Frequency/Time Division Multiple Access)
- **GSM 900 (Primary-GSM, P-GSM)** 
  - mobile station (uplink): 890-915 MHz,
  - base station (downlink) 935-960 MHz
  - in this frequency range the smaller frequency suffers smaller attenuation, so it requires less power -> mobiles have the smaller frequency band
  - 1 band = 25 MHz, 1 carrier = 200 kHz: 124 carriers (FDMA)
    - shared by every service provider
    - in Hungary: appr. 30 frequencies/service provider in this band
  - 8 time slots/carrier (TDMA)
  - 30\*8/10 ≈ 24 channels / cell
    - □ 10: typically  $\approx$  10 different frequencies used in cells (more realistic than 7 as we could see on slide 4)
    - with Half Rate encoding: twice as much
  - max 35 km cell diameter: 900 MHz waves follow the surface of the Earth more or less =>
    - countrywide coverage

#### FDMA – TDMA access



#### FDMA – TDMA access



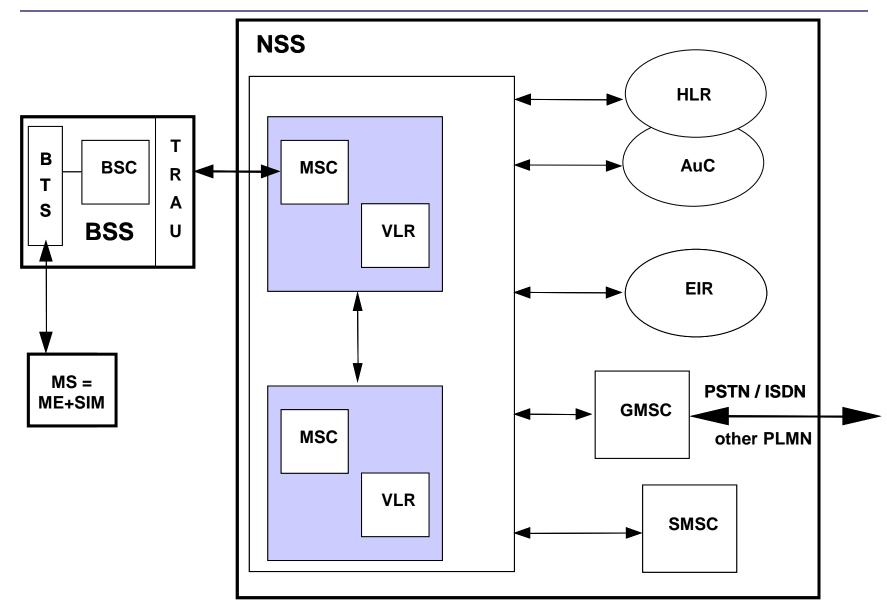
- **GSM 1800** 
  - mobile: 1710-1785 MHz, base station: 1805-1880 MHz
  - 1 band = 75 MHz (three times larger capacity)
  - BUT: worse wave propagation
    - propagates straight
    - attenuates more quickly
  - not (so...) suitable for countrywide coverage, only for small cells (with high traffic)
- **Several other:** (not to learn, but interesting)
  - Extended-GSM 900, E-GSM: +10 MHz/direction: +50 carriers
  - R-GSM: Railways GSM: 876-880/921-925 MHz
  - GSM 1900: 1850-1910/1930-1990 MHz (USA)
  - GSM 850: 824-849/869-894 MHz (USA)
- Dual band equipments: automatically select/change frequency range
  - recently three band (900/1800/1900) and four band equipments (850/900/1800/1900)

#### **GSM** handover/handoff

#### GSM: circuit switching

- When the mobile station enters an other cell: handover (handoff)
  - connection continuous
  - it can theoretically happen:
    - by control of the mobile station: measures, when the signal of the neighbouring cell is stronger
    - by control of the network: network decides on the signal strength and/or other pieces of info (e.g. load of the cell)
    - by control of the network, with the help of mobile station: network asks the mobile station to send signal strength info, but the decision is made by the network – this is in GSM
      - this way the network can enter the mobile station later if the "new" cell is overloaded

### Architecture of GSM networks



# **Base Station Subsystem (BSS)**

#### Base Transciever Station (BTS)

- One or more elementary transmitter/receiver
- Transcoder/Rate Adapter Unit, TRAU
  - **FR**, HR, EFR codec  $\Leftrightarrow$  64 kbps PCM
    - Full Rate (13 kbps), Half Rate (5.6 kbps), Enhanced Full Rate (12.2 kbps, but better than FR)
  - Rate adaptation also at data transmission: 14.4 kbps kbps

#### Base Station Controller (BSC)

- Controls one or *more* BTSs
- Radio channel assignment
- Handover control

# Network and Switching Subsystem

- Mobile Switching Centre (MSC)
  - a digital switch
  - with mobile specific extensions
    - authentication
    - location management (VLR)
    - inter-BSC handover
    - roaming
- Visitor Location Register (VLR)
  - Built-in the MSC
  - Stores temporarily some parts of the HLR info about the currently served mobile stations
- Home Location Register (HLR)
  - subscriber data, subscription information (services), current location
  - one HLR in every network
- Authentication Centre (AuC)
  - Typically integrated with HLR
  - It verifies that the subscriber is the same in reality as he is proposed to be

#### **GSM** services – 1

#### Voice transmission

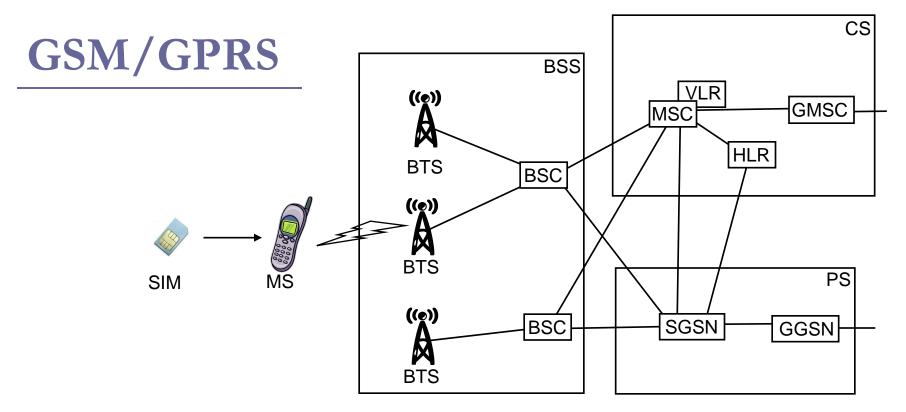
- speed of codec 13 kbps (later: 5.6 kbps)
- compromise: poorer quality of voice, but higher utilisation of frequency
- SMS (Short Message Service)
  - max. 160 character (1 character = 7 bits)
- Data transmission
  - originally 9.6 kbps, later 14.4 kbps
- HSCSD (High Speed Circuit Switched Data)
  - enhancement of data transmission: unites more 14.4 kbps channels
  - max. 8 theoretically
  - max. 4 practically, (to fit into one 64 kbps channel
    typical speed: 43.2, 57.6 kbps
  - circuit switched, 4 channels simultaneously: EXPENSIVE!

EMS (Enhanced Messaging Service)

- simple pictures
- MMS (Multimedia Messaging Service)
  - multimedia message: picture, text, voice together
  - since 2002
- WAP (Wireless Application Protocol)
  - simplified Web-like service
- Location Based Services
  - relatively imprecise (cell level!),
  - but it can be told e.g., where is a restaurant nearby

## **GSM/GPRS**

- GPRS (General Packet Radio Service)
  - since 2001
  - packet switched data transmission, extension of GSM
  - advantage:
    - better utilisation of network, frequency
    - payment on basis of transmitted data amount (kB), not on basis of duration of the connection
  - speed
    - originally max. 56 kbps
    - theoretically max.: 8 x 20 = 160 kbps
    - typically 60-80 kbps downlink, 20-40 kbps uplink
      - fewer channels used in uplink direction
  - usage:
    - WAP
    - Internet access
  - requires significant extensions in the network (next slide)



SIM: Subscriber Identity Module,

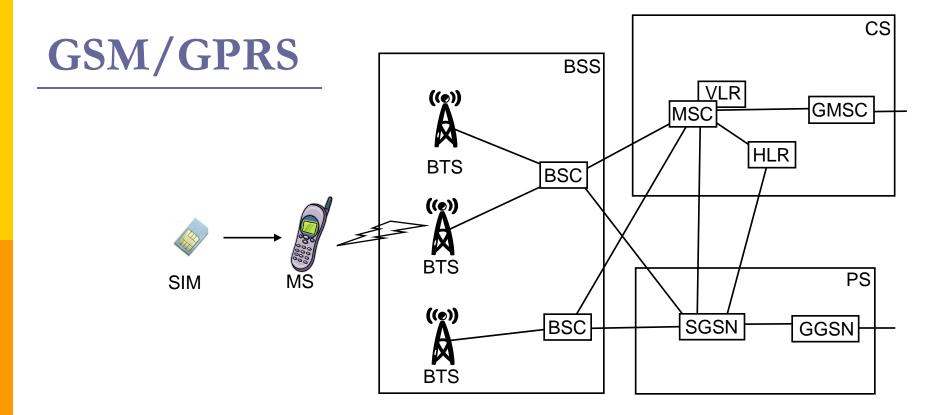
**MS: Mobile Station** 

**BTS: Base Transciever Station** 

- **BSC: Base Station Controller**
- **BSS: Base Station Subsystem**

CS: Circuit Switched Subsystem

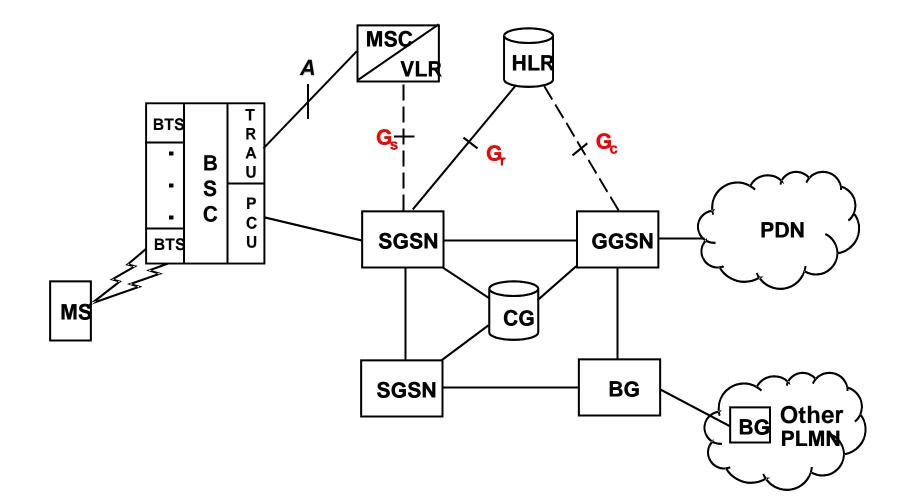
- MSC: Mobile Switching Centre
- VLR: Visitor Location Register
- HLR: Home Location Register
- GMSC: Gateway MSC
- + other units: AuC, EIR, SMSC



PS: Packet Switched Subsystem

- SGSN: Serving GPRS Support Node
- GGSN: Gateway GPRS Support Node (to other data networks e.g. Internet)
- BG: Border Gateway (gateway to other GPRS service providers)

## **GPRS** architecture



## **GSM/EDGE**

- EVOLUTION NO COMMENTATION EVOLUTION NO COMMENTATION NO COMMENT...)
  - since 2003
  - can be used for speeding up the
    - circuit-switched data transmission: Enhanced Circuit Switched Data (ECSD)
    - packet-switched data transmission: Enhanced GPRS (EGPRS)
  - improved modulation technology
    - originally 1 bit/symbol (Gaussian minimum shift keying, GMSK)
    - EDGE: 8PSK, 3 bit/symbol
    - three times larger data transmission speed
    - but worse signal-to-noise ratio
    - can only be used close to the base station, not in the whole cell
  - requires only a limited extensions in the network: EDGE card into the base station + BSC software upgrade