



Mobility and MANET Intelligent Transportation Systems

Rolland Vida

MANET routing

Proactive routing

- The routing table is continuously maintained
 - No matter if there is traffic or not
- Relatively stable networks
- DSDV based on the Bellman-Ford algorithm

On demand, reactive routing

- Builds a route only if needed, if a packet has to be sent to the destination
- The routes are temporary, are dismantled if not used
- AODV

Hybrid protocols

- Combining the previous two
- Position-based protocols
 - Makes use of geographical position information for routing





Constraints

Delay

- Proactive protocols provide lower delay, as routes are prepared in advance, and always up to date, ready to use
- Reactive protocols provide large delay, as the route from A to B has to be found, when needed

Overhead

- Proactive protocols have a large overhead, too much signaling traffic to build and maintain the routes, even if no real data to send
- Reactive protocols have lower overhead, useless routes are not maintained
- Each application will choose the best protocol
 - Low mobility -> Proactive protocols
 - High mobility -> Reactive protocols



Ad Hoc On-Demand Distance Vector Routing (AODV)

- Reactive protocol
 - Maintains a routing table in each node, no need to store the route in the packet header
 - The route is built and maintained only if it is "active"

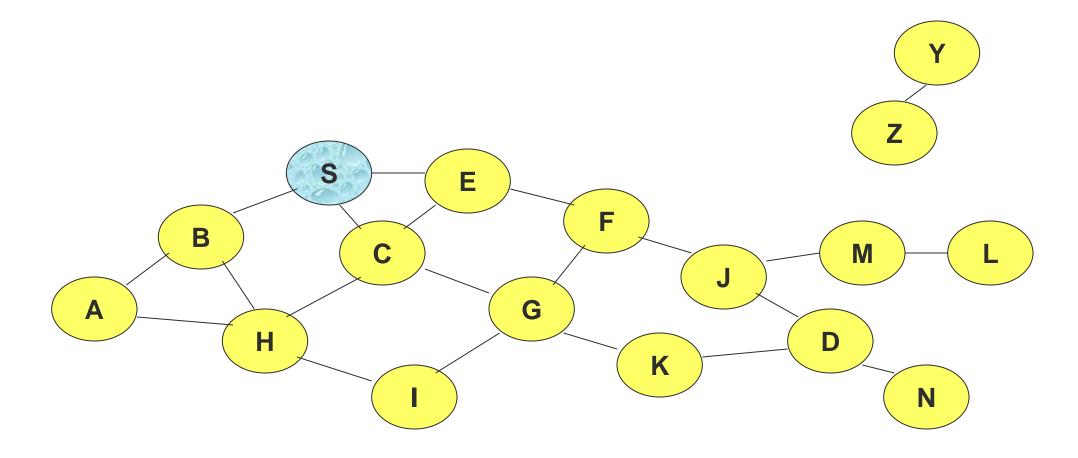


AODV

- To discover the route, the source broadcasts a Route Request (RREQ) message
- Those who receive it, rebroadcast it
- When a node rebroadcasts a Route Request message, it stores a reverse path pointer towards the node from where the request came
 - AODV symmetric (bi-directional) links
 - A small timer ensures that these records time out after a while
- If the RREQ arrives to the destination D, a Route Reply (RREP) message is sent back
- It will propagate along the path built from the reverse path pointers



Route Request - AODV

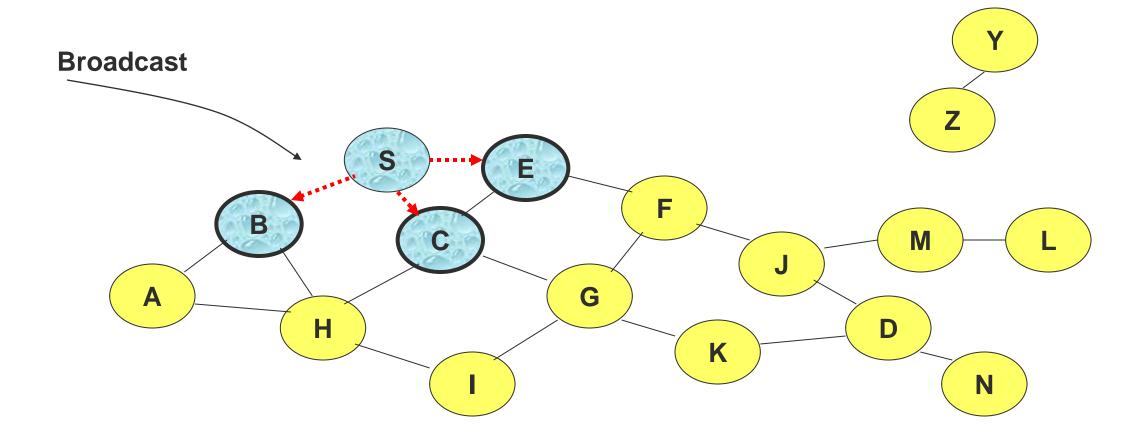




Node that already received a RREQ for D initiated by S



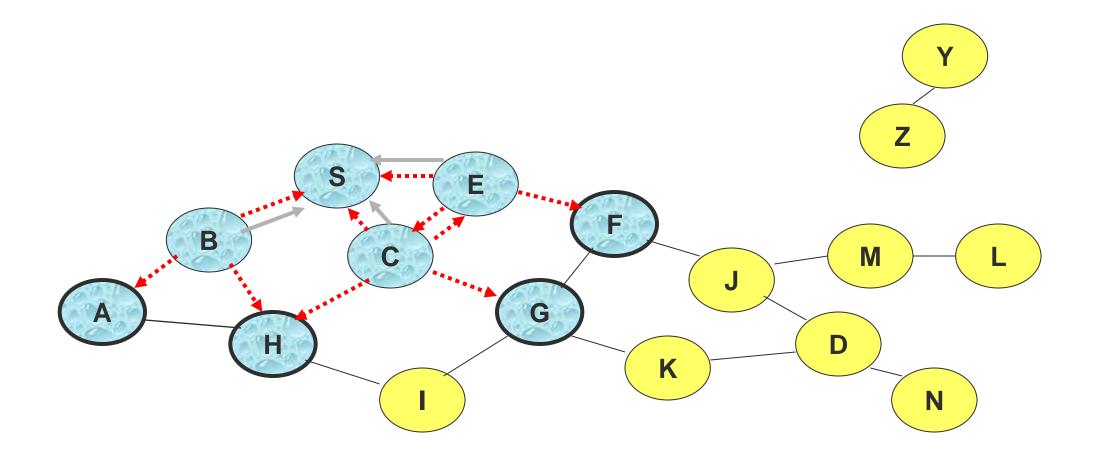
Route Request - AODV







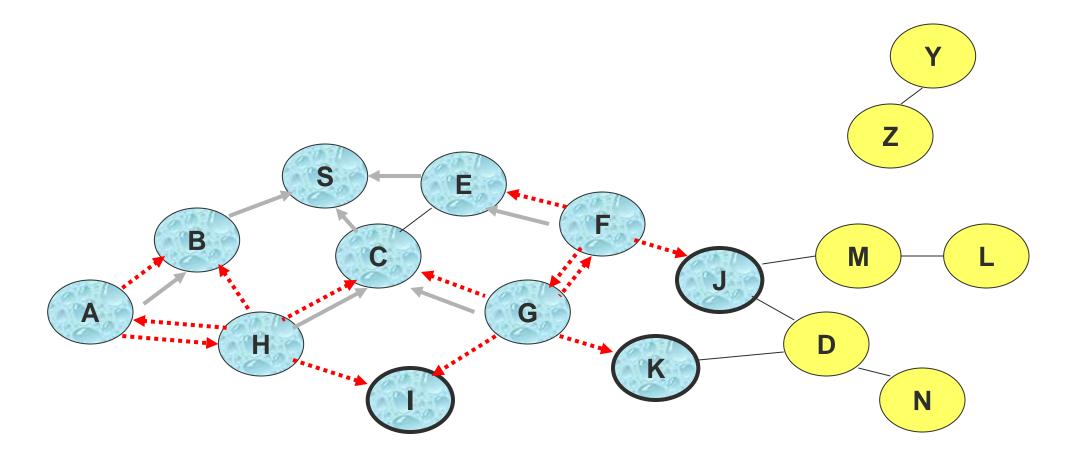
Route Requests - AODV



Reverse Path pointer



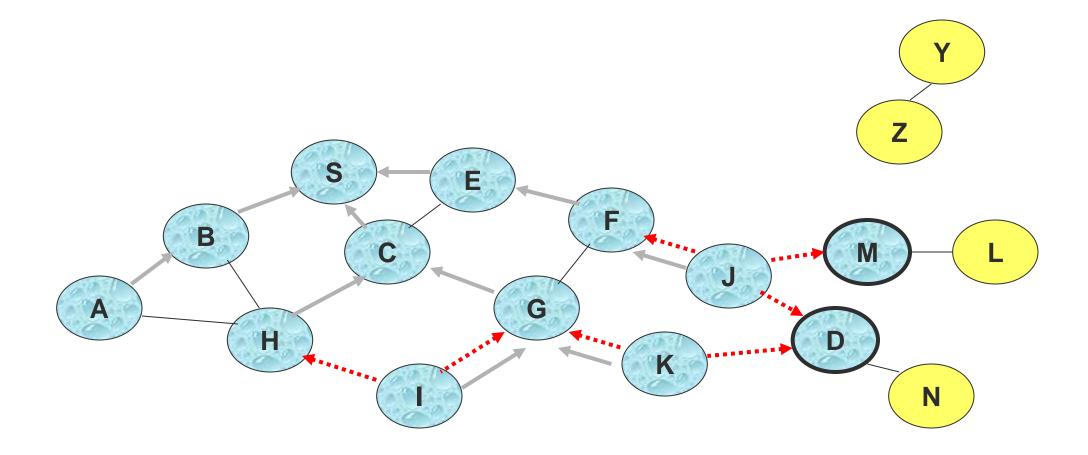
Reverse Path - AODV



• C receives a RREQ from neighbors (G and H) But does not rebroadcast it again

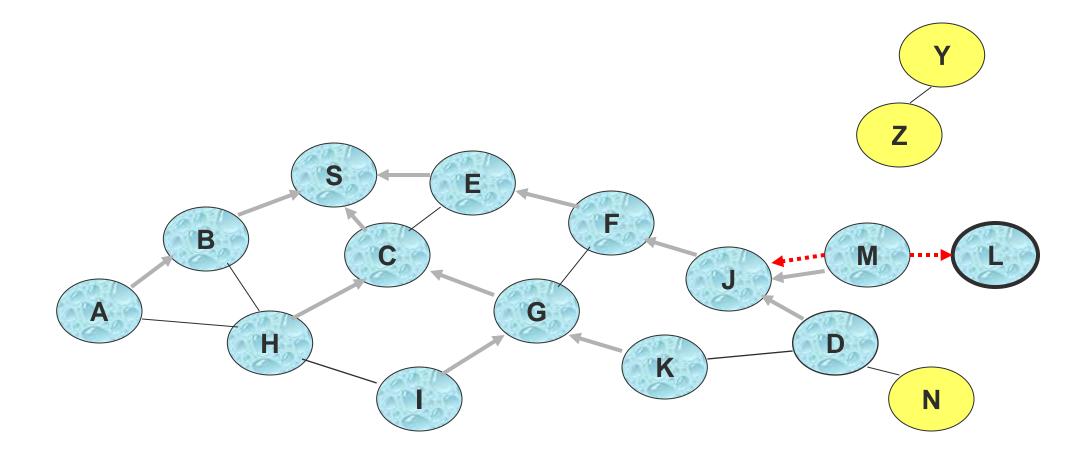


Reverse Path - AODV





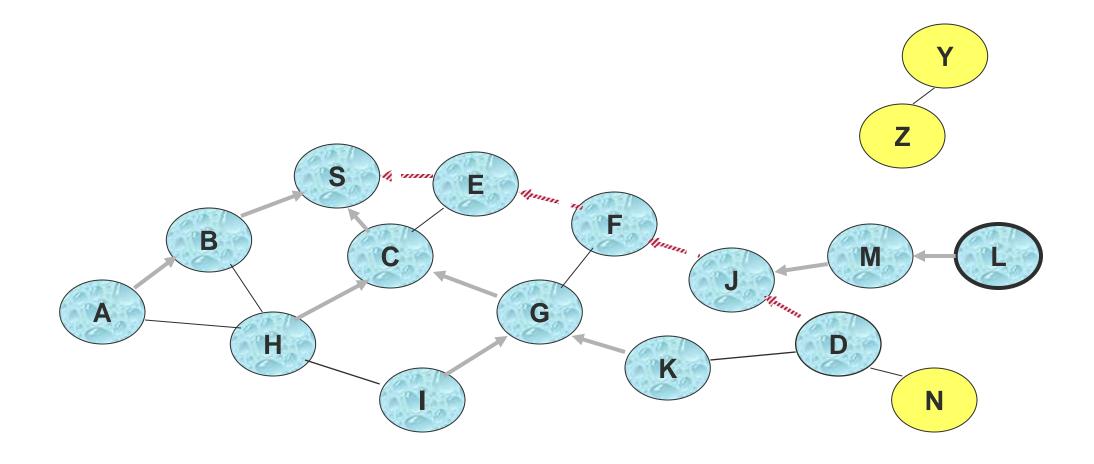
Reverse Path - AODV



 node D does not forward anymore the RREQ message, as he is the destination



Route Reply - AODV

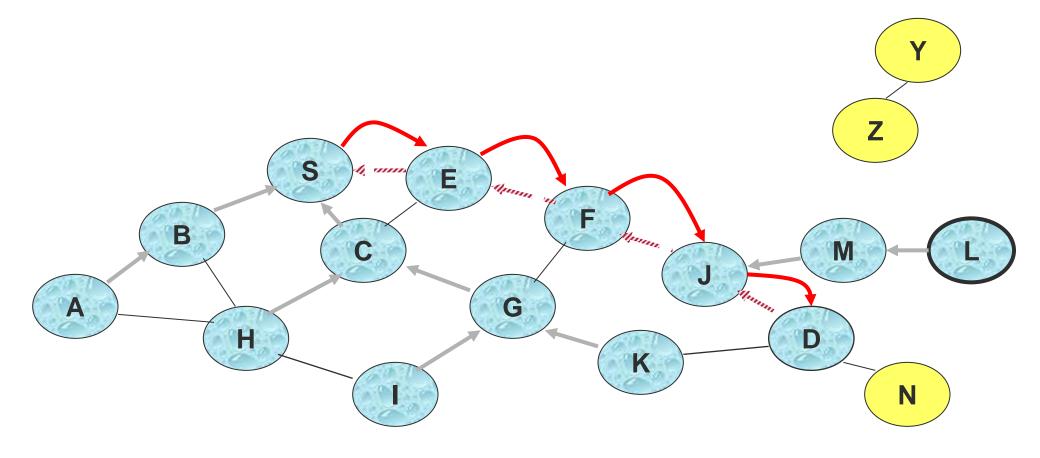


Path of the RREP message



12

Forward Path - AODV



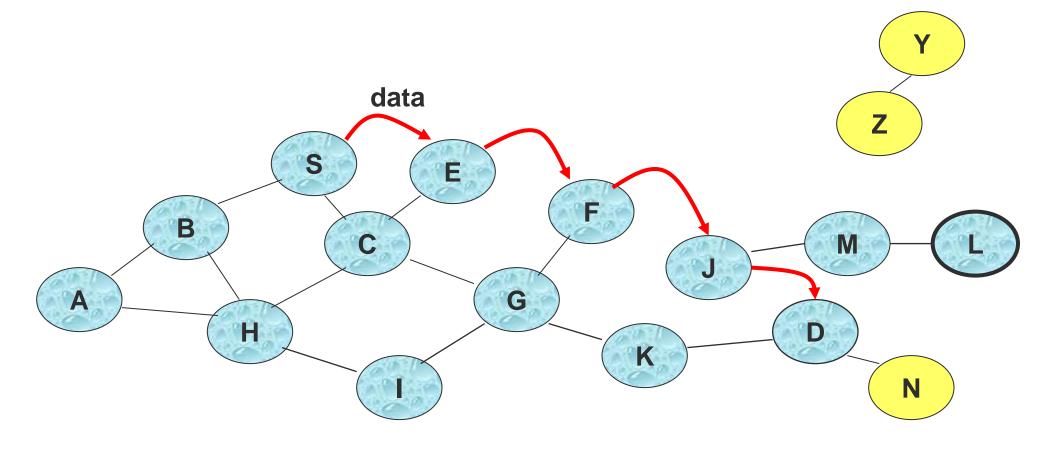
As the RREP message travels from D to S, forward path pointers are stored in the intermediate nodes



Forward path pointer



Data sending - AODV



For sending the useful data, these forward path pointers are used

The path is not included in the header



Timers

- The reverse path records are deleted after a while from the routing tables
 - We should take into account the specificities of the wireless domain and the size of the network, leave time for the RREP message to propagate back before deleting the record

- The forward path pointer is deleted if it becomes inactive no traffic
 - active_route_timeout
 - If no traffic, the record is deleted, even if the path is still valid



Optimization: Expanding Ring Search

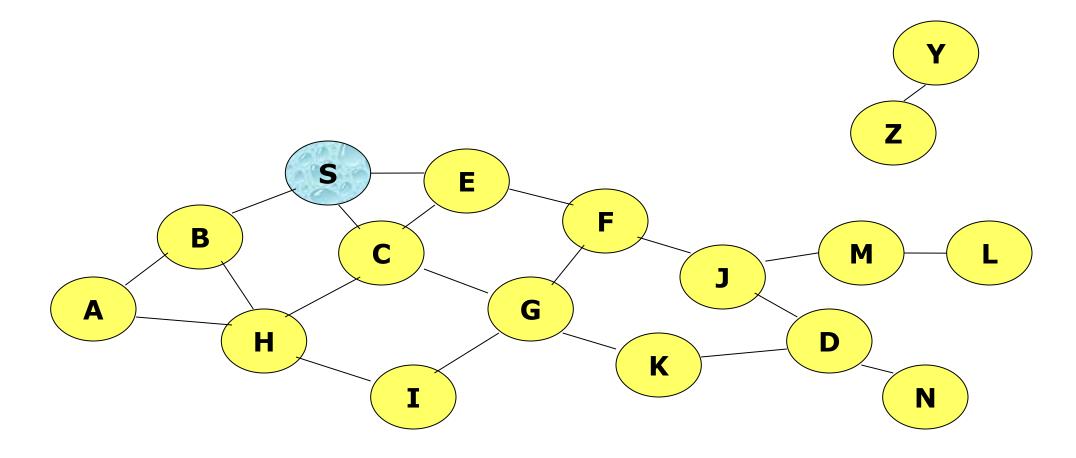
- Searching an expanding territory
- The RREQ messages are first sent out with a small Time-to-Live (TTL) value
 - After each hop the TTL value is decreased
 - If 0, the message is dropped
 - Used in many protocols that are based on flooding
- If no Route Reply until a timer expires, the value of the TTL is increased
 - After a few steps the search will cover the entire topology



Dynamic Source Routing (DSR)

- If the source **S** wants to send something to destination **D**, it initiates route discovery
- S floods the network with Route Request (RREQ) messages
- Each intermediate node adds his ID to the RREQ before forwarding it

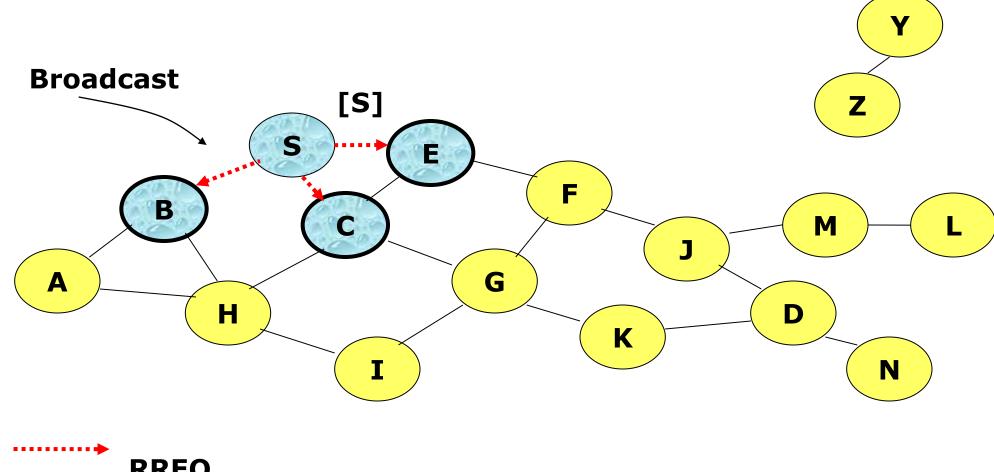




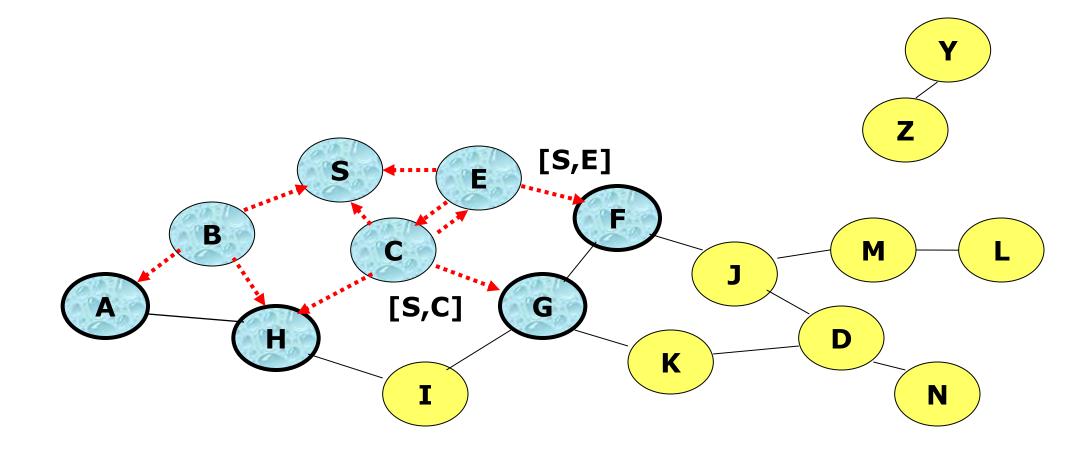


Nodes that already received the RREQ from S, regarding D

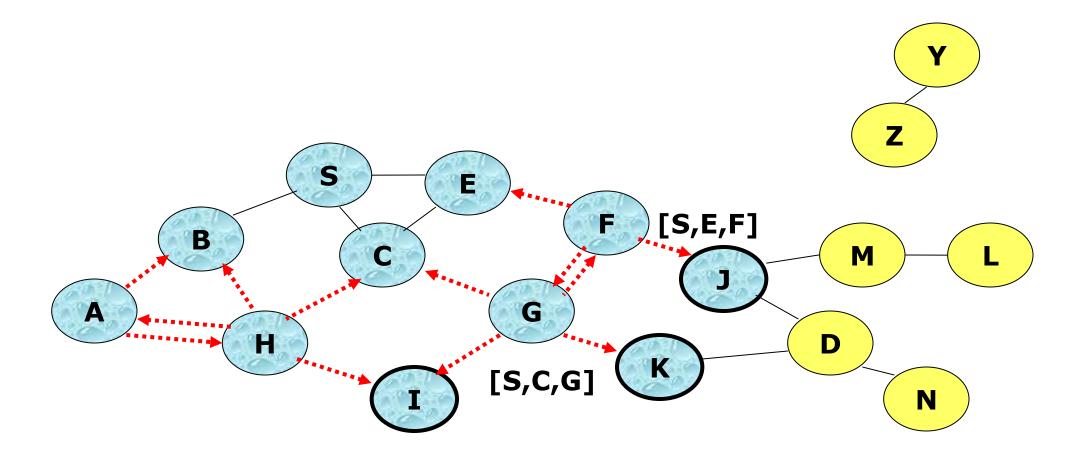




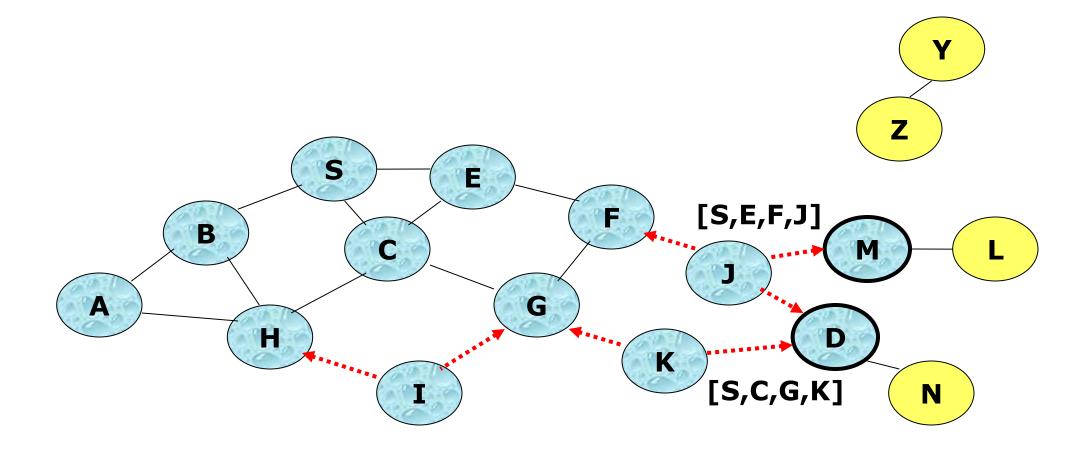
RREQ [X, ...] intermediate nodes already added to the path



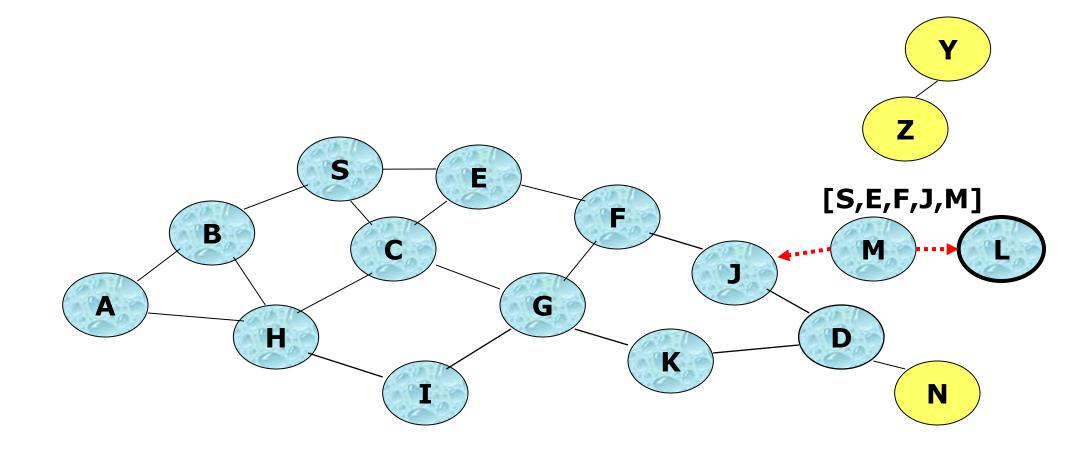




Restricting the flooding (like in AODV): C receives the RREQ again from G and H, but does not forward it again





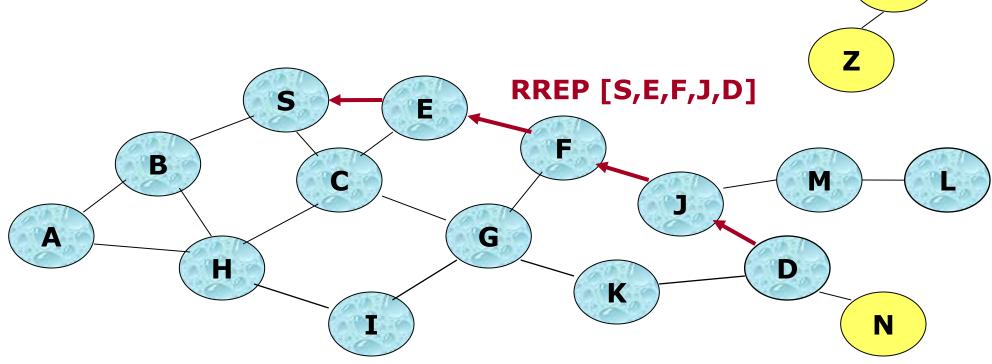


D stops the broadcast of RREQ, as it is the destination



After receiving the first RREQ, destination D sends back a Route Reply-al (RREP)

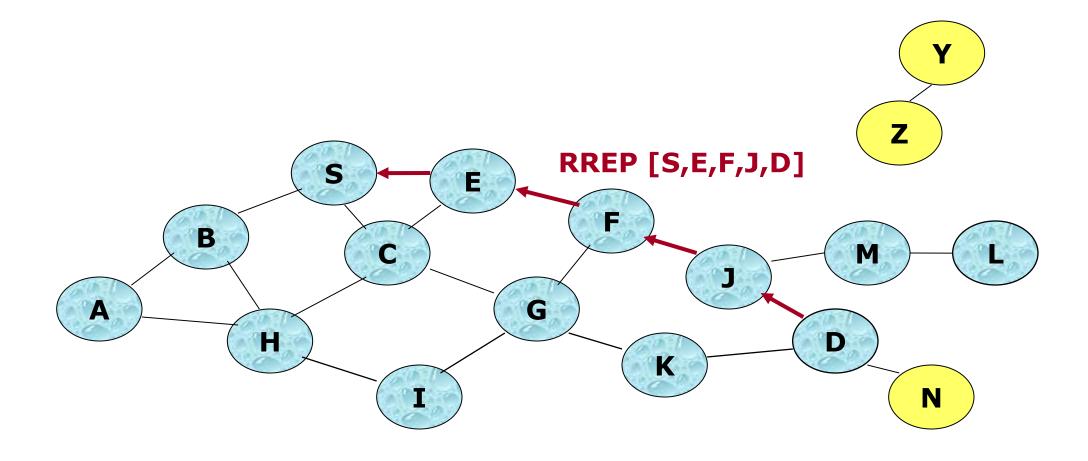
On the path included in the RREQ, in reverse order







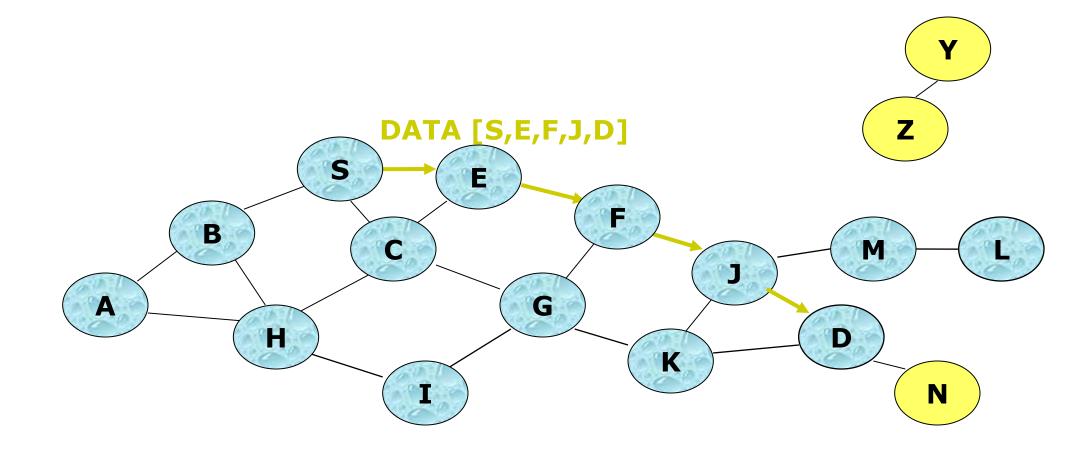
DSR Route Reply







Data Delivery in DSR



The header increases with the path length



Position-based routing

Eliminate some drawbacks of the topology-based routing algorithms

 The source makes use of some localization service, and finds out the geographical position of the destination.

- If we know the position of the destination, there is no need to build and maintain routes in advance
 - Instead of building the routes, we need a forwarding strategy
 - At each node, we select the next hop based on the position of the destination and the position of the neighbors



Localization service

- Localization service
 - Helps a node to determine its position
 - In an ad hoc network a localization server is not always available

- The localization service can be provided by one or several nodes:
 - "some/all to some/all"
 - "Chicken-egg" problem: but how do we know the position of the localization server?

- If a source does not know the position of the destination, makes use of such a localization service
 - In case of a cellular (mobile) network, localization is centralized, and at cell level
 - It cannot be applied in ad hoc systems



Forwarding strategies

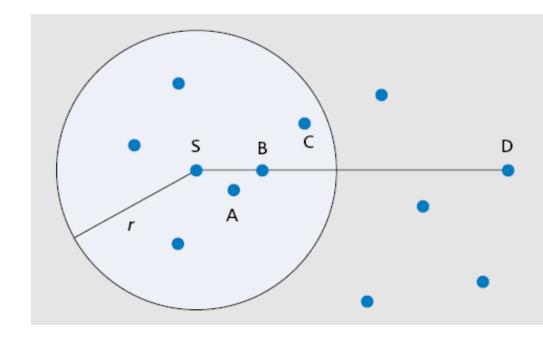
- The forwarding decision of an intermediate node:
 - Based on the position information of the destination, embedded in the packet
 - Based on the position of one-hop neighbors
- Positions of the neighbors: known from periodic Hello messages

- Forwarding strategies:
 - Greedy forwarding
 - E.g. MFR, NFP, compass routing
 - Restricted directional flooding
 - E.g., LAR, DREAM
 - Hierarchic solutions



Greedy forwarding

- Which strategy should be used to select the next hop?
- Most forward within r (MFR)
 - Choose the node that is closest to the destination D (Node C in the figure)
 - The number of hops is minimized
 - Good strategy if the radio power cannot be changed
- Nearest with forward progress (NFP) (node A)
 - If the radio power can be adapted
 - Decreases the probability of collisions
- Compass routing (node B)
 - The smallest angle compared to the SD line
- Random choice of a neighbor in the good direction
 - No precise position information needed about neighbors
 - Lower overhead





Greedy forwarding

- Problems:
 - S might be closer to the destination D than any other node
 - Forwarding might arrive to a local maximum, where there is no way forward
 - Recovery mode:
 - If the greedy forwarding stops, we switch to recovery mode
 - If a neighbor can be found again, we switch back to the greedy mode

