Telecommunication Networks and Services

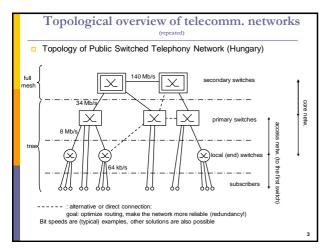
Switching

Gusztáv Adamis BME TMIT 2015

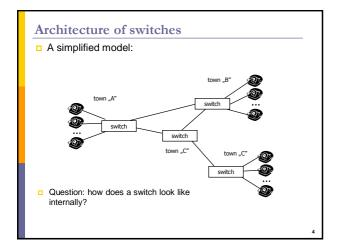




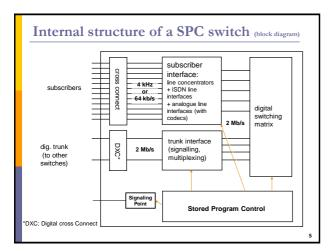
- 1. Introduction
 Voice digitalisation
- 2. Access to IP networks through telecommunication and cableTV networks
- 3. Switching
- 4. Mobile networks
- 5. Signalling



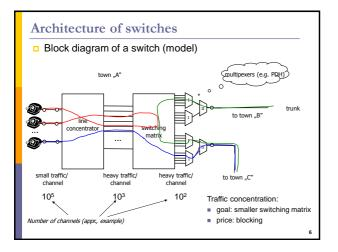




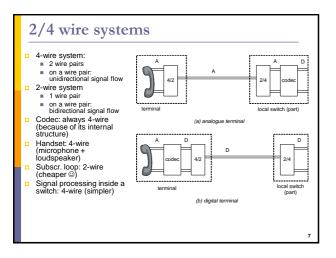














Implementation of the 2/4 wire conversion

Goal of 4/2 wire conversion:

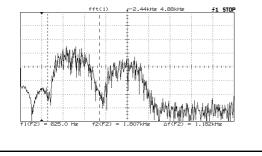
• full duplex communication on one wire pair

Possible solutions:

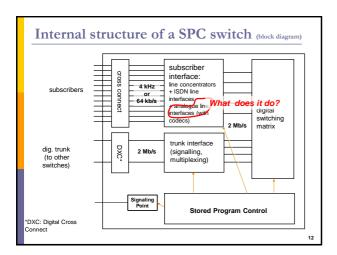
- separation in frequency domain
- separation in time domain

Implementation of the 2/4 wire conversion

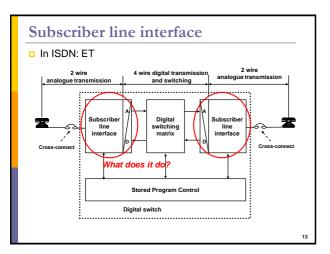
- Separation in frequency domain
 - separation by low pass / high pass filter pairs (splitter)
 - e.g. V.22 modem standard (for data transmission)













BORSCHT

- Battery feeding
- Overvoltage protection
- *R*inging
- Supervision/signalling: (monitor if the loop is closed when receiver is picked up)

14

- **C**oding, decoding: A/D, D/A conversion (PCM)
- □ *H*ybriding: 2/4 wire conversion
- **T**esting (of the local loop)

Evolution of switches

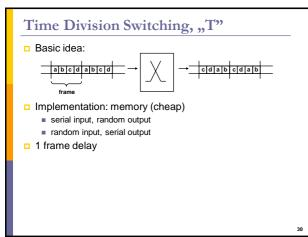
- Manual switches
- Electro-mechanical
 - Rotary
 - Crossbar
- Digital
 - Stored Program Control (SPC)
 - e.g.: pathfinding

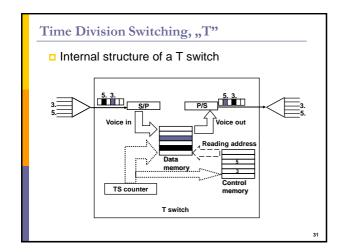
Types of switching matrices

15

Space division

Time division

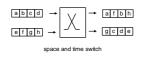






Time Division Switching, "T"

- The speed of the memory is finite: only several hundred or thousand time slots can be handled in a 125 µs long frame
 - What to do if there are more subscribers?
- Solution: space and time switch



32

